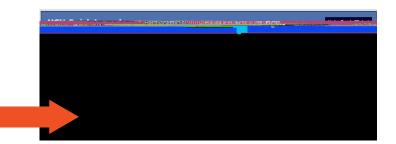


This guide will assist you with completing all of the required financial aid documents to receive your financial aid offers. More details can also be found at

. . /


1 U

## **LOG IN**



2

## SELECT "MY FINANCIAL AID" IN YOUR STUDENT PROFILE




\*Don't forget to change term to the upcoming or current academic year. It can be found at the top left corner.

3

## GO TO HOME TAB AND SELECT 2024-2025 AID YEAR

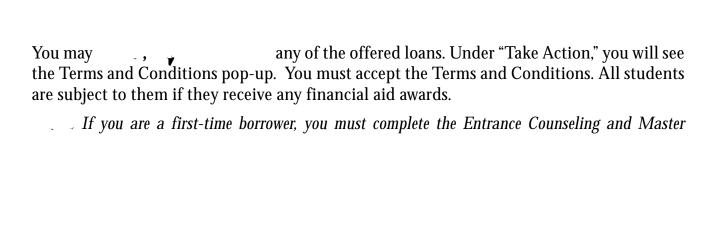
On this page you will be asked to answer the required questions. A The Office of Student Accounts will use these answers to determine how to apply refunds. Note: These questions will not update nor change color, as they can be changed at any time.



At the bottom of the Home tab, you will see your missing requirements. Click each requirement for a direct link to take you to another website to complete the requirements. Your file will not be completed nor reviewed until all of your requirements are complete.

\*All students must create an account and register to receive notifications of any missing requirements at the StudentForms website:

On this page, you	ı will be able to so	ee the followin	g information:	Expected Enr	ollment Sta



Other Documents

## Welcome!

Contact the Financial Aid Office with any questions.

